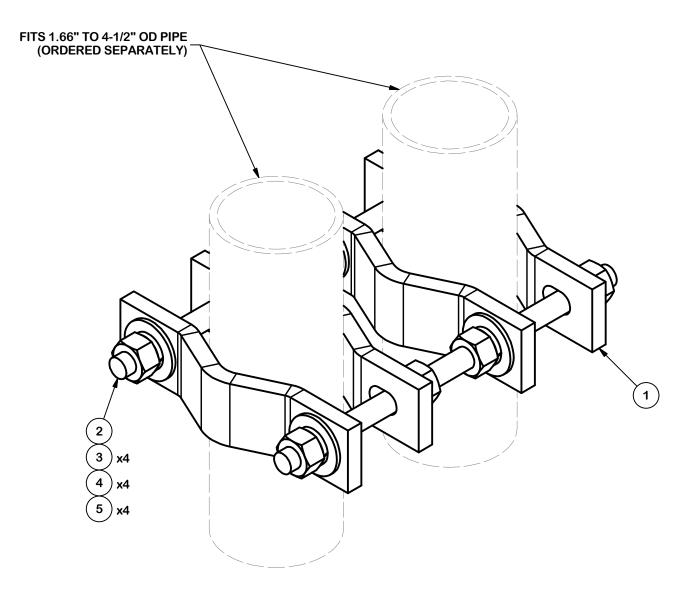
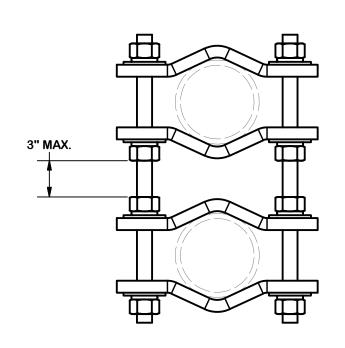
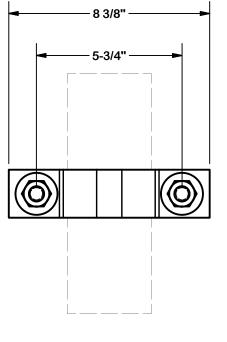
PARTS LIST												
ITEM	QTY	PART NO.	PART DESCRIPTION	LENGTH	UNIT WT.	NET WT.						
1	4	VCP	1/2" x 2" FLAT STOCK (A36)	8 21/32 in	2.44	9.78						
2	2	G58R-12	5/8" x 12" THREADED ROD (HDG.)		1.05	2.09						
3	8	G58FW	5/8" HDG USS FLATWASHER		0.07	0.56						
4	8	G58LW	5/8" HDG LOCKWASHER		0.03	0.21						
5	8	G58NUT	5/8" HDG HEAVY 2H HEX NUT		0.13	1.04						
					TOTAL WT. #	13.68						



TOLERANCE NOTES	DI	ESC	RIPTIO	N			
TOLERANCES ON DIMENSIONS, UNLESS OTHERWISE NOTED ARE: SAWED, SHEARED AND GAS CUT EDGES (± 0.030") DRILLED AND GAS CUT HOLES (± 0.030") - NO CONING OF HOLES LASER CUT EDGES AND HOLES (± 0.010") - NO CONING OF HOLES BENDS ARE ± 1/2 DEGREE		PIPE TO PIPE CLAMP SET					
ALL OTHER MACHINING (± 0.030")	CPD NO.		DRAWN E	BY	ENG. APP	ROVA	
ALL OTHER ASSEMBLY (± 0.060")				JFS	3/23/2020		5/ [.]
PROPRIETARY NOTE: THE DATA AND TECHNIQUES CONTAINED IN THIS DRAWING ARE PROPRIETARY INFORMATION OF VALMONT	CLASS		SUB	DRAWING USAGE		CHECKED BY	
INDUSTRIES AND CONSIDERED AT RADE SECRET. ANY USE OR DISCLOSURE WITHOUT THE CONSENT OF	87	7	02	CU	STOMER	BMC	5/ [.]





Valmont Site Pro 1 Lori.Espinosa@valmont.com (631) 715-3045 <u>www.sitepro1.com</u>

